v i v a n t i s

RESTRICTION ENDONUCLEASE

Product Datasheet

Bpu14 I (Asu II)

5'...**TTCGAA**...3' 3'...**AAGCTT**...5' Product No: RE1160 Quantity: 500u

V2_{Bff}

Lot : Expiry Date : Concentration :

Supplied with : 1ml of 10X Buffer V2 1ml of 10X Buffer UB

8u/µl

0.5ml Diluent Viva Buffer A (BSA included in all Reaction Buffer)

Store at -20°C



info@vivantechnologies.com

λ DNA 0.7% Agarose

Reaction Conditions:

Buffer V2,

10mM Tris-HCl (pH 7.5 at 30°C), 10mM MgCl₂, 50mM NaCl, and 100 μ g/ml BSA.

Incubate at 37°C.

Dilution: Viva Buffer A

10mM Tris-HCl (pH 7.4 at 25°C), 50mM KCl, 0.1mM EDTA,

1mM DTT, 200µg/ml BSA and 50% glycerol.

Thermal Inactivation: 65°C for 20 minutes

Storage Buffer:

10mM Tris-HCl (pH 7.5), 100mM NaCl, 0.1mM EDTA, 7mM 2-mercaptoethanol and 50% glycerol.

Unit Definition:

1u is defined as the amount of enzyme that is required to digest $1\mu g$ of DNA in 1 hour at 37°C in 50 μl of assay buffer.

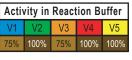
Quality Control Assays:


Ligation/ Recutting Assay:

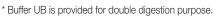
After 8-fold overdigestion with $\mbox{\it Bpu14 I},$ more than 90% of the DNA fragments can be ligated and recut.

Overdigestion assay:

An unaltered banding pattern was observed after $1\mu g$ of DNA was digested with 16u of **Bpu14** I for 16 hours at 37°C.







NOTE:

- * Total reaction volume dependent on experiment.
- * The amount of enzyme to be used is very much dependent on the DNA template.
- * For plasmid DNA, 5-10X more enzyme is required.

Example of Digestion Reaction

Enzyme : 1 unit

Lambda 0.3μg/μl : 3.33μl (1μg DNA)

10X Reaction Buffer : 5μl

Sterile Distilled Water : Up to 50µl

Product Use Limitation

This product is for research purposes and in vitro use only.

V i V a n t i S | www.vivantechnologies.com